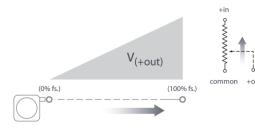


The SP2 String Pot from Celesco is a compact, economical and water resistant device that utilizes a flexible cable, a spring-loaded spool and a potentiometer to detect and measure linear position.

The SP2 is identical to the SP1 except for an added 40-inch electrical cable with a watertight rubber strain relief. The SP2 has been compactly designed for tight spaces and high cycle applications and generously allows for measuring cable misalignment. With 4 different ranges and a handy mounting bracket, the SP2 is a perfect solution for many applications from light industrial to OEM.

# **Output Signal**



# SP2 **Compact String Pot** • Incremental

Linear Position to 50 inches (1270 mm) Low-Cost, Long Life • Rugged Polycarbonate Enclosure 40-in. Electrical Cable • Free-Release Tolerant In Stock for Quick Delivery!

### **Specifications**

Full Stroke Range Options	0-4.75, 0-12.5, 0-25, 0-50 inches	
Output Signal	voltage divider (potentiometer)	
Accuracy	$\pm 0.25$ to $\pm 1.00\%$ (see part no. above)	
Repeatability	± 0.05% full stroke	
Resolution	essentially infinite	
Measuring Cable	0.019-in. dia. nylon-coated stainless steel	
Measuring Cable Tension	7 oz. (1,9 N) ±25%	
Maximum Cable Acceleration	15 g	
Enclosure Material	polycarbonate	
Sensor	plastic-hybrid precision potentiometer	
Weight	5 oz. (w/o mounting bracket) max.	

10K ohms, ±10%

# **Electrical**

**Input Resistance Power Rating, Watts Recommended Maximum** Input Voltage **Output Signal Change Over Full Stroke Range Electrical Connection** 

# Environmental

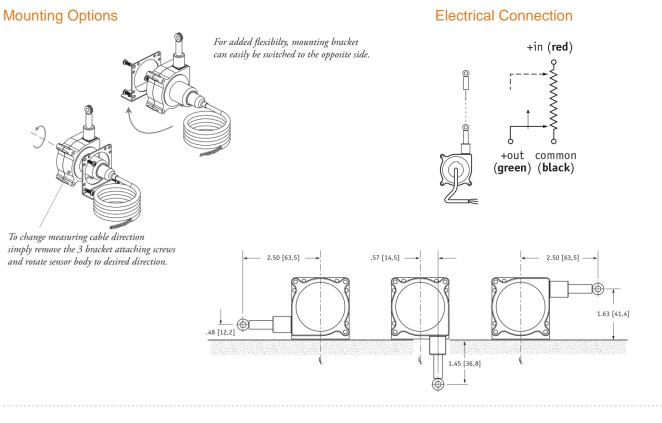
Enclosure
Operating Temperature
Vibration

2.0 at 70°F derated to 0 at 250° 30 V (AC/DC) 94% ±4% of input voltage

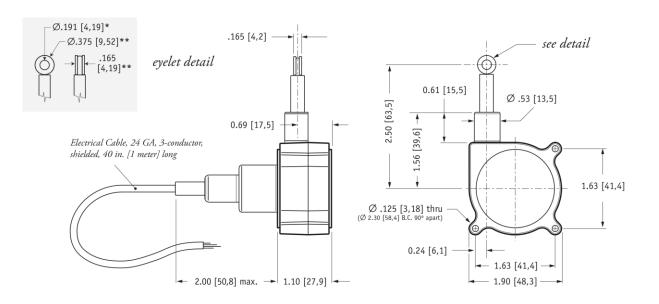
40-inch long, 24 gauge shielded electrical cable

IP 50 0° to 160°F (-18° to 71°C) up to 10 g to 2000 Hz maximum

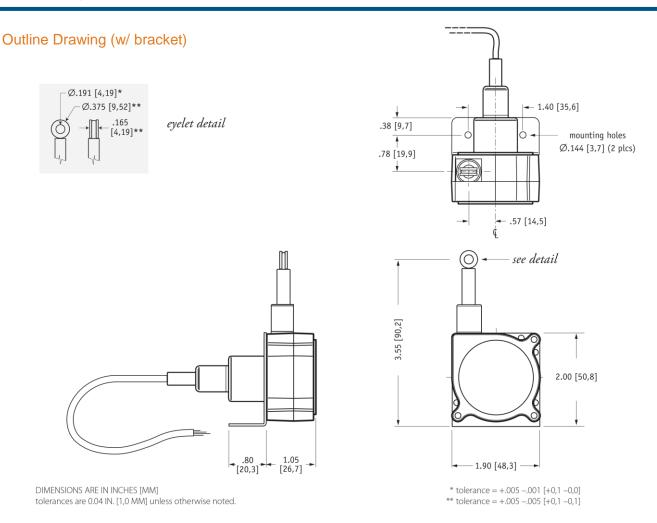
	Part No.	full stroke range	accuracy (% of f.s.)	cycle life
includes sensor & mounting bracket.	SP2-4	4.75 in (120 mm)	1.00%	2.5M cycles
	SP2-12	12.5 in (317 mm)	0.25%	500K cycles
	SP2-25	25 in (635 mm)	0.25%	500K cycles
	SP2-50	50 in (1270 mm)	0.25%	250K cycles



### Outline Drawing (w/o bracket)



DIMENSIONS ARE IN INCHES [MM] tolerances are 0.04 IN. [1,0 MM] unless otherwise noted. \* tolerance = +.005 -.001 [+0,1 -0,0] \*\* tolerance = +.005 -.005 [+0,1 -0,1]





#### 19 Waterman Ave.Toronto,Ont. M4B1Y2 Tel:416-445-5500 Fax: 416-445-1170 Toll Free: 1-800-465-1600 Email: sales@intertechnology.com Website: www.intertechnology.com

#### TE.com/sensorsolutions

Measurement Specialties, Inc., a TE Connectivity company.

Measurement Specialties, TE Connectivity, TE Connectivity (logo) and EVERY CONNECTION COUNTS are trademarks. All other logos, products and/or company names referred to herein might be trademarks of their respective owners.

The information given herein, including drawings, illustrations and schematics which are intended for illustration purposes only, is believed to be reliable. However, TE Connectivity makes no warranties as to its accuracy or completeness and disclaims any liability in connection with its use. TE Connectivity's obligations shall only be as set forth in TE Connectivity's Standard Terms and Conditions of Sale for this product and in no case will TE Connectivity be liable for any incidental, indirect or consequential damages arising out of the sale, resale, use or misuse of the product. Users of TE Connectivity product should make their own evaluation to determine the suitability of each such product for the specific application.

© 2015 TE Connectivity Ltd. family of companies All Rights Reserved.

SP2 12/01/2015