

The SP3 from Celesco is a compact, economical stringpot that provides a user selectable 4-20 mA or 0-10 Vdc output signal. Simply install this sensor using the handy mounting bracket and connect the appropriate wires for the desired output.

The SP3 is constructed with a rugged, water resistant polycarbonate body that has been compactly designed for tight spaces and generous measuring cable misalignment. With 4 different ranges, the SP3 is a perfect solution for many applications from light industrial to OEM. Just like all of our other SP and SE models, the SP3 is in stock ready to ship.

SP3

Compact String Pot • 4..20mA / 0..10Vdc

Linear Position to 50 inches (1270 mm)

User Selectable Ouput: 4-20 mA or 0-10Vdc

40-in. Electrical Cable • Free-Release Tolerant

In Stock for Quick Delivery!

Specifications

Full Stroke Range Options 0-4.75, 0-12.5, 0-25, 0-50 inches

User Selectable Output Signal 4...20 mA (2-wire) / 0...10 Vdc

Input Voltage, 4...20 mA

8-40 VDC

option

Input Voltage, 0...10 Vdc

12-32 VDC

option

Accuracy ± 0.25 to $\pm 1.00\%$ (see part no. above)

Repeatability $\pm 0.05\%$ full stroke Resolution essentially infinite

Measuring Cable 0.019-in. dia. nylon-coated stainless steel

Measuring Cable Tension 7 oz. (1,9 N) ±25%

Maximum Cable Acceleration 15 g

Enclosure Material Polycarbonate

Sensor plastic-hybrid precision potentiometer

Weight 5 oz. (w/o mounting bracket) max.

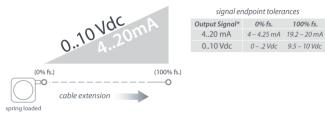
Environmental

Enclosure IP 50

Operating Temperature 0° to 160°F (-18° to 71°C)

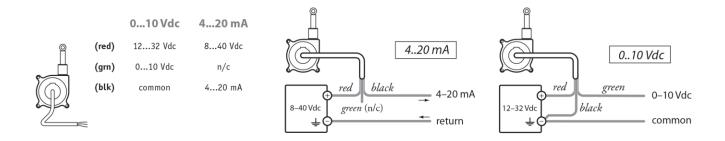
Vibration up to 10 g to 2000 Hz maximum

Output Signal

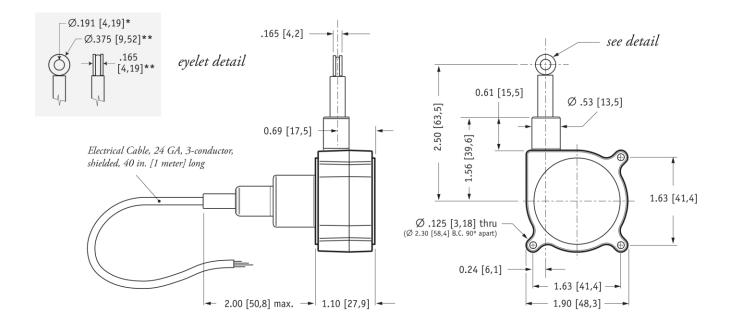


*note: signal endpoints are set at the time of manufacture and cannot be adjusted

Electrical Connection



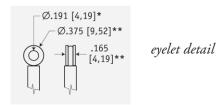
Outline Drawing (w/o bracket)

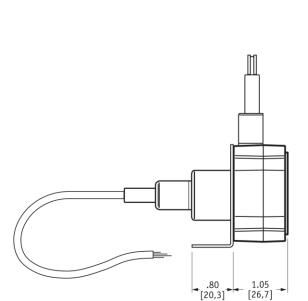


DIMENSIONS ARE IN INCHES [MM] tolerances are 0.04 IN. [1,0 MM] unless otherwise noted.

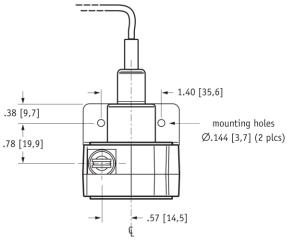
- * tolerance = +.005 -.001 [+0,1 -0,0]
- ** tolerance = +.005 -.005 [+0,1 -0,1]

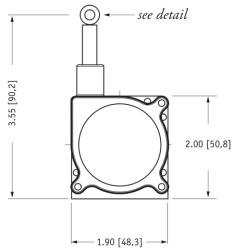
Outline Drawing (w/ bracket)



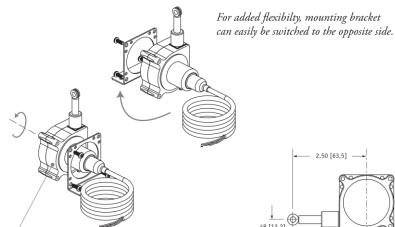


DIMENSIONS ARE IN INCHES [MM] tolerances are 0.04 IN. [1,0 MM] unless otherwise noted.

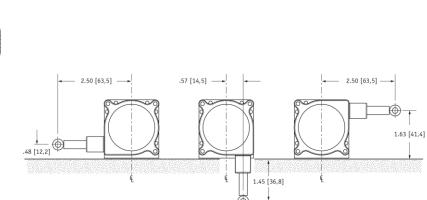




- * tolerance = +.005 -.001 [+0,1 -0,0]
- ** tolerance = +.005 -.005 [+0,1 -0,1]



To change measuring cable direction simply remove the 3 bracket attaching screws and rotate sensor body to desired direction.



Ordering Information

	Part No.	full stroke range	accuracy (% of f.s.)	cycle life
includes sensor & mounting bracket.	SP3-4	4.75 in (120 mm)	1.00%	2.5M cycles
	SP3-12	12.5 in (317 mm)	0.25%	500K cycles
	SP3-25	25 in (635 mm)	0.25%	500K cycles
	SP3-50	50 in (1270 mm)	0.25%	250K cycles



19 Waterman Ave.Toronto,Ont. M4B1Y2
Tel:416-445-5500 Fax: 416-445-1170
Toll Free: 1-800-465-1600
Email: sales@intertechnology.com
Website: www.intertechnology.com

TE.com/sensorsolutions

Measurement Specialties, Inc., a TE Connectivity company.

Measurement Specialties, TE Connectivity, TE Connectivity (logo) and EVERY CONNECTION COUNTS are trademarks. All other logos, products and/or company names referred to herein might be trademarks of their respective owners.

The information given herein, including drawings, illustrations and schematics which are intended for illustration purposes only, is believed to be reliable. However, TE Connectivity makes no warranties as to its accuracy or completeness and disclaims any liability in connection with its use. TE Connectivity's obligations shall only be as set forth in TE Connectivity's Standard Terms and Conditions of Sale for this product and in no case will TE Connectivity be liable for any incidental, indirect or consequential damages arising out of the sale, resale, use or misuse of the product. Users of TE Connectivity products should make their own evaluation to determine the suitability of each such product for the specific application.

© 2015 TE Connectivity Ltd. family of companies All Rights Reserved.

SP3 12/01/2015